
CHAPTER 1

A New Semester Review of Workbook 1 & 2



• Review of Workbook 1 & 2

Here are some of the people in the book.



Paul Wilson



Mary Breyer



Rita Lachance



David Morris



Betty Wilson



Helen Pavlos



Yuri Tanaka



Alberto Duran



Tan Van



Steve Wilson

Jen Yang



Mike Breyer



Manuel Perez







Joanne Vordale



Carmen Martinez



Vince Cartelli


Alfonso Duran





Read & Listen

Vince Cartelli and Amir Abbas meet at the beginning of a new semester.



Amir: Hi, Vince. How are you?

Vince: Oh, hi, Amir. I'm fine. What about you?

- Amir: OK. What class are you taking this semester?
- *Vince:* I'm taking the electrical repair course. I hope that it will help me get a job. What are you taking?


Amir: ESL 3. Did you have a good vacation?

- Vince: Not really. I looked for a job, but without any luck.
- Amir: Did you look at the job notices on the bulletin board in the hall?
- Vince: No, I didn't, but I will before I go home.
- Amir: Where is everybody?
- Vince: I think that they're all next to the catering truck.
- Amir: Come on. Let's go over there and say, "Hi."

Understand Circle True, False, or We don't know.

1. It's a new semester.	True	False	We don't know.
2. Vince has a job.	True	False	We don't know.
3. Amir has a job.	True	False	We don't know.
4 You can buy food at a catering truck.	True	False	We don't know.
5. "Over there" means "over here."	True	False	We don't know.
6. " Everybody" means "everyone."	True	False	We don't know.

The students are talking at the catering truck.



CHAPTER 1 • Unit One • Page 5


Alberto and Alfonso are twins. They're talking with Joanne Vordale.



Practice Work with a partner. Use the phrases below in the present continuous tense. See the example below.

Student 1: Are you ing? Student 2: I'm not but he is.

- 1. use this chair 4. drink this coffee
- 2. sit here 5. eat this sandwich
- 3. read this book 6. wait for Mr. Morris



Practice Work with a partner. Use the phrases below in the simple present tense. See the example below.

Student 1: Do you? Student 2: I don't, but he does.

- 1. live near here 4. work near here
- 2. know everybody here 5. feel OK
- 3. want a cup of coffee 6. have a car



Practice Work with a partner. Use the phrases below in the past tense. See the example below.

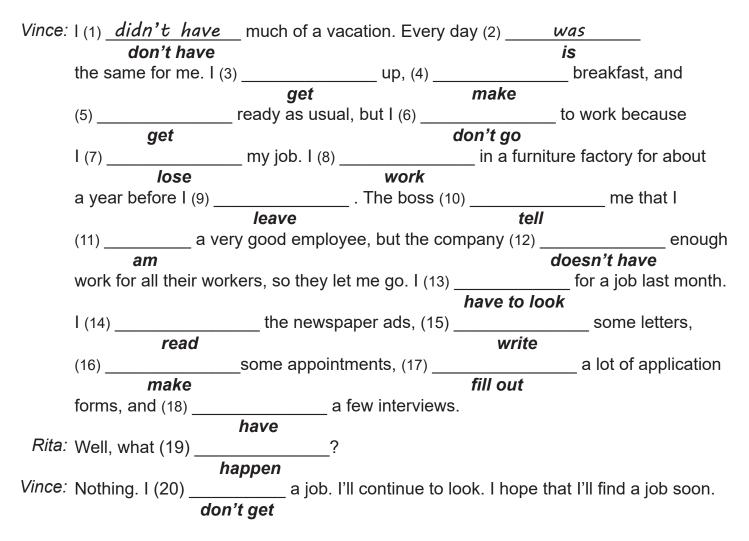
Did your brother Yes. he took a Student 1: Did your brother? vacation, but I didn't take a vacation? Student 2: Yes. he but I didn't. 1. take a vacation 4. practice his English 2. take a trip 5. rest 3. have a good time 6. spend a lot of money Practice Work with a partner. Use the phrases below in the future tense. See the example below. Will your brother Maybe he will repeat Student 1: Will your brother? this class, but I won't. repeat this class? Student 2: Maybe he will but I won't.

- 1. repeat this class
- 4. fix his car
- 2. take a typing class
- 5. wash his car
- 3. look for a new job
- 5. wash his car
- 6. stay home next weekend

Write Change the verbs under the line to the past tense. Vince Cartelli and Rita Lachance are talking.



Rita: How was your vacation, Vince?



Vince, Amir and Rita go to the snack bar across the street.

vince, A		lia yo lo	lie Sliack	Dal acius	s lie slie	əl		_
	what abou lid you do	•		Pin -	<		to New Y In Francisc	
		were you Francisco		AR AS	360-		; remembe ; at my ca	
				JULY				
	Sunday	Monday	Tuesday	Wednesday	Thursday	Friday	Saturday	
	1	2	3	4	5	6	7	
	visit the museum	attend exercise class	begin to read new book	play tennis	rain, stay home	have lunch with Joanne	attend exercise class	
	8 call parents	9 watch TV special	10 go to the library	11 lunch with Judy	12 rain, stay home	13 do nothing, rest day	14 have dinner with Bob at 7 pm	
	15	16	17	18	19	20	21	
	go to the airport	arrive in New York	stay in New York	stay in New York	stay in New York	stay in New York	go to San Francisco	
	22	23	24	25	26	27	28	
	stay in S.F.	stay in S.F.	return home	attend exercise class	finish book	shop for food	have dinner with Bob at 7 pm	
	29	30	31					
	call Mom and Dad	visit Uncle John	go to the dentist					

Practice Work with a partner. Ask and answer questions about Rita's calendar. See the example. Student 1: When was Rita(place).....?

Student 2: She was

When was Rita in San Francisco?




She was there from July 21st to July 24th.

Practice Work with a partner. Use the calendar above. Use the past tense. See the example.

Student 1: What did Rita do on(date).....? Student 2: She


What did Rita do on July 6th?



She had lunch with Joanne.

Write Help Mary Breyer ask Jen Yang questions about her vacation. The answers will help you form the questions. Use some of the question words in the box.

Mary Breyer and Jen Yang are talking.



Carmen Martinez and Mike Breyer are talking about the schedule of classes.

What do you h in your hand (Can I look at	?			Z ^{sci}	this? It's a new hedule of classes.
			E OF CLAS		
			ber 12 to Decembe		
	LEVEL	ROOM	TIME	DAY	INSTRUCTOR
Keyboarding	1	109	6:30pm-9:30pm	M +W	Mr. Welch
Keyboarding	2	109	6:30pm-9:30pm	T+Th	Mr. Welch
Solar Panel Installa	ation	106	6:30pm-9:30pm	M +W	Mr. Morris
Auto Repair		101	6:00pm-8:30pm	M-F	Mr. Elders
Electrical Repair		107	6:30pm-9:30pm	T+Th	Ms. Kirn
Cosmetology		316	6:30pm-9:30pm	T+Th	Ms. Dayton
ESL	1	123	6:30pm-9:30pm	M-Th	Mr. Craig
ESL	1	123	8:30am-11:00am	M-Th	Mrs. Rose
ESL	2	204	7:00pm-9:30pm	M-Th	Mr. Barns
ESL	3	315	2:30pm-5:00pm	M-Th	Mr. Wilson
ESL	4	303	7:00pm-9:30pm	M-Th	Miss Sumner
ESL Conversation	2-3	315	8:30am-11:00am		Mr. Wilson

Write Fill in the spaces below with the words in the box.

Mike: 1. When <u>*does*</u> the auto repair class meet?

da	2. What room <u>is</u> the electrical repair class in?
do	3. How long the students study in the evening?
does	4. How many days the ESL classes meet?
is	5. When the classes begin?
are	6. When the courses end?
will	7. How many classes Mr. Wilson teach?
	8. How many teachers working this semester?
did	9. How many levels of ESL classes there this semester?
	10 Mrs. Rose teaching ESL 1 this semester?


Challenge Answer the questions above. Use the schedule of classes.

Write *Put the sentences below in the correct order from 1 to 9. Use the picture at the bottom of the page to find the correct order.*

Jen Yang enters the classroom. Mr. Wilson, the teacher, is putting some maps and posters on the wall before the lesson begins. (Sure.)

Hello, Mr. Wilson. Can I help you?

OK, tell me what to $do._{T}$



 Put it up on the wall.
 Take the roll of tape out of the drawer.


 Unfold the map.
 Open the drawer.

 Cut four pieces of tape and
 Finally, tape the corners to the wall.

 stick them on your fingers.
 1

 Walk to the bulletin board.
 Make sure the map's straight.















CHAPTER 1 • Unit Two • Page 11

Read It's seven o'clock and the ESL class is beginning.



Mr. Wilson: Welcome back, everybody. I hope that you all had a nice vacation. Before we begin our first lesson, I have to take the roll. Are there any new students with registration slips?

Alex Brotski: I'm a new student. Here's my registration card.

Mr. Wilson: Thank you.

	REGIST	RATION		
STUDENT	NUMBER:	90861		
	Brotski,	Alex	K 7	r.
ADDRESS	last 1607	first	mi	ddle
DILLOG		<u>Curson</u>	<u>Avenue</u>	#2
CITY Los	mnaeles ST	ATE (A		000440
DAIL OF DI	RIN $04/0$	9/ 91 BIRT		<u>90040</u> Russia
VLAJJ CJ	L			
IELEPHON	IE <u>213-484</u>	7-6843	310-991-	2374
	hon	ne	mobile	
Signature	<u>(brotski@tu</u> Alex Brotski	i <u>lc.com</u>		

	ROLL	BOOK			
CLASS: ESL 3	TIME: 6:30-9:30 pm	DAYS: M-Th	า	ROOM: 315	Mr. Wilson
ID# NAME	ADDRESS	PHONE	SEX	DATE & PLA	CE OF BIRTH
92314 Mary Breyer	394 Ship St. LA 90038	213-787-6935	F	4/6/84	Germany
93283 Mike Breyer	394 Ship St. LA 90038	213-787-6935	Μ	4/6/83	Germany
90082 Tan Van	469 Western Ave. LA 90045	213-435-0421	Μ	3/4/74	Myanmar
94780 Jen Yang	16 4th Ave. #103, LA 90036	213-499-5264	F	1/6/66	China
94367 Manuel Perez	1160 Fairfax St. #3 LA 90065	310-765-4012	Μ	7/14/80	Mexico
94368 Anna Perez	1160 Fairfax St. #3 LA 90065	310-765-4012	F	7/14/83	Mexico
98400 Amir Abbas	2347 Third Blvd. LA 90046	213-946-5210	Μ	2/10/69	Egypt
93334 Yuri Tanaka	69 Valerio St. LA 90043	818-499-1236	F	11/29/96	Japan

Understand Circle True, False, or We don't know.

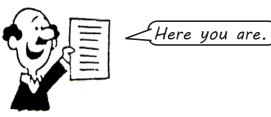
1. Mr. Wilson had a nice vacation.	True	False	We don't know.
2. "Take the roll" means "call the names."	True	False	We don't know.
3. Alex is a new student.	True	False	We don't know.
4. " Slip" means "piece of paper."	True	False	We don't know.

Write Add the information from the registration card to last line of the roll book.

Here are the roll books for a few of the classes.

		DOO!		
CLASS: Elec.Rep.	ROLL TIME: 6:30-9:30 pm	BOOK DAYS: T&Th	ROOM: 107	′ Ms Kirn
ID#NAME93431Vince Cartelli92332Martin Ngon90087Alberto Duran90088Alfonso Duran	ADDRESS 13 Theater Dr. #1, LA 90034 23 Chain St. LA 90038 19 6th Street, LA 90038	PHONESEX213-887-8882M213-787-0834M213-545-0091M213-434-1010M213-324-8344F	DATE & PLA 4/3/93 12/8/68 4/3/92 4/3/92 1/6/93	CE OF BIRTH Puerto Rico Cameroon Columbia Columbia Poland
	ROLL	BOOK		
CLASS: Keyboard	TIME: 6:30-9:30 pm	DAYS: M&W	ROOM: 109	Mr. Welch
90098 Rita Lachance 91113 Joanne Vordale	ADDRESS 19 Warren St. LA 90038 165 Church St, LA 90038 93 St. James St. LA 90045	PHONESEX213-387-0411F213-430-1123F323-987-2345M	DATE & PLA 9/26/90 3/13/87 4/3/92	CE OF BIRTH Canada USA Korea
	ROLL	BOOK		
CLASS: Cosmetol	ogy TIME: 6:30-9:30 pm		ROOM: 316	Ms Dayton
ID#NAME94666Georgia Gati90777Laura Speek90723Tim Canny	ADDRESS 222 Monica St. #3 LA 90045	PHONE SEX	DATE & PLA 7/14/80 4/3/92 1/6/93 7/14/80	CE OF BIRTH Hungary New York Florida S. Dakota
	POLI	BOOK		
100 //	KOLL ogy TIME: 6:30-9:30 pm ADDRESS 222 Monica St. #3 LA 90045	PHONE SEV	ROOM: 316 DATE & PLA 7/14/80	Ms Dayton CE OF BIRTH Hungary

Amir Abbas is giving you a note.



Dictation Listen to the instructor (or your partner) read the dictation at the bottom of the next page. Write the sentences below. Then, check your writing.

1.
2.
3.
4.
5.
6.
7.
8.

Write Answer Amir's note.

CHAPTER 1 • Unit Three • Page 14

Write Interview a student in your class. Then let him or her interview you.

Directions: 1. Before the interview, think about and write some interview questions on the lines below.

- 2. Find a partner and ask your questions.
- 3. Write your partner's answers on the lines below your questions.
- 4. Then answer your partner's questions.
- 5. Give a short report about your partner to your class.
- 6. Use some of the question words in the box.

how many	what	how	where	how often	what kind of
how much	what time	who	whose	how long	when

INTERVIEW QUESTIONS

1. Question:	What's your name?
Answer:	
2. Question:	
Answer:	

Dictation (From the previous page) Read the dictation to your partner.	
1. Hi, I'm Amir. I'm a student in this class.	5. Where do you live?
2. Are you a new student in this school?	6. When did you arrive here?
3. What's your name?	7. How do you like our class?
4. Where are you from?	8. Welcome to this class.

Word Building Prefixes and Suffixes

• Most of the answers for the crossword puzzle contain a prefix or suffix. Listed below are some prefixes and suffixes.

Prefixes: un- re-

Suffixes: -or -er -y -ist -ish -ward -tion

ACROSS

- 1. A works in a hospital.
- 5. Policemen and work together.
- 6. Do again
- 8. Not important
- 11. A banana usually has a color.
- 12. A fixes teeth.
- 13. Wash again
- 14. I don't know how to get to your home. Please give me

DOWN

- 1. A drives a car.
- 2. This road is in the winter in New York.
- 3. Opposite of "upward"
- 4. Opposite of "did"
- 5. Paint again
- 9. use typewriters
- 10. Tell again

